

More Precision

thermoMETER // Non-contact infrared temperature sensors







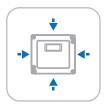
Measuring ranges -50 to +900 °C



Highest signal quality



High precision and speed



Compact sensors and controllers

Precise temperature measurement in industrial applications

Infrared pyrometers from Micro-Epsilon are designed for measuring surface temperatures from $-50~^{\circ}\text{C}$ to $+900~^{\circ}\text{C}$. The infrared radiation emitted by a body is used for the measurement. As this measurement non-contact, the devices perform wear-free and can therefore be **reliably used over long periods of time.** Selectable models and optical systems enable the installation in different distances from the surface. This allows for the target to be measured from a safe distance in critical applications.

Proven technology for the highest demands

Infrared pyrometers from Micro-Epsilon are extremely compact and characterized by a long service life, robust design and precise measurements. These sensors are based on proven technologies which have been developed further by Micro-Epsilon. This is why these sensors also provide highly precise and reliable measurements in harsh environmental conditions.

Wide range of use in industrial applications


Infrared pyrometers are used in a variety of applications for non-contact temperature measurement: from factory automation, R&D to maintenance, process monitoring and machine building. Their flexibility, combined with high measurement accuracy and durability, makes them the first choice when it comes to non-contact temperature measurement in a wide range of industries.

General information	Page
Next-generation industrial pyrometers	4 - 5
Functional principle & special features	6 - 7
Advantages & fields of use	8 - 9

Infrared pyro	Infrared pyrometers for industrial series and automation								
	Model		Measuring range	Spectral range					
0000	thermoMETER UC	High-performance industrial pyrometer	-50 to +900 °C	8 to 14 μ m	10 - 11				
	thermoMETER SE	Robust miniature pyrometer	-40 to +600 °C	8 to 14 μ m	12 - 13				
	thermo <mark>METER</mark> FI	Fully integrated compact pyrometer	-40 to +600 °C	8 to 14 μ m	14 - 15				
1 1 1 1 1 1 1 1 1 1 1 1 1 1 1 1 1 1 1		Technical drawings			16 - 17				
		Connection possibilities and accessorie	es		18 - 19				

Next-generation industrial pyrometers

thermoMETER





Compact industrial sensors designed for series applications

For automation, process monitoring and machine building



Parallel digital and analog operation

Sensor configuration does not interrupt the output of measured values



Perfect signal stability and signal quality

Best temperature compensation and EMC immunity on the market



Highest performance in a modern design

Unique combination of high resolution, system accuracy and fast measurement



Perfectly customizable for OEM

e.g. setups/presets, hardware modifications, software features and much more



Various integration possibilities

Via digital and analog outputs, switching outputs or fieldbus connection

Analog

RS485

Ethernet







Powerful pyrometers with a large range of features

Free display and parameterization software is available for the modern infrared temperature sensors from Micro-Epsilon. Measurement data can be displayed, saved and exported in sensorTOOL via USB or RS485 and the sensors can be parameterized for specific applications.

sensorTOOL



Display and processing of signals

Sensor information & communication settings

No installation required

Sensor configuration

Configuration features

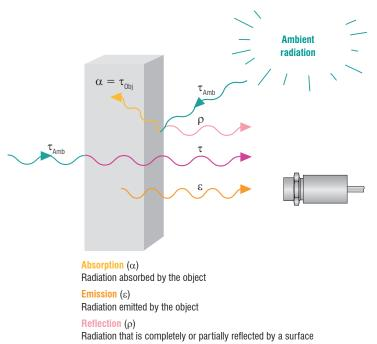
- Simulation mode: Testing the cabling for quick commissioning
- Field calibration: Setting the offset and gain
- Alarm function: For all processing stages of the temperature signal
- Extensive signal processing functions such as intelligent averaging, min/max with hysteresis
- Automatic emissivity calculation
- Freely scalable analog output with fail-safe function

System design and functional principle **thermoMETER**

The infrared radiation of a body is used for non-contact temperature measurement. The total amount of radiation detected by the sensor corresponds to 100 % or 1. It is made up of the actual emission of the object, the transmission (e.g. by a heat source behind the measured object) and the reflection (e.g. a heat source is reflected on a metallic surface).

To determine the actual object temperature, only the emission is considered. This is used by entering an emissivity on the pyrometer to calculate the correct temperature of the measuring object.

Emissivity is a material constant that describes the ability of a body to emit infrared energy, taking into account emission or transmission. It can be between 0% and 100%. An ideally radiating body, a so-called "black body", has an emissivity of 1, while the emissivity of a gold mirror, for example, is < 0.1.



Various system concepts - the right solution for every application

Modern infrared thermometers consist of a lens, a spectral filter, a detector and a controller for signal processing and output. These components can be accommodated in a common housing or designed separately as a sensor and controller.

Micro-Epsilon offers both integrated systems and sensors with remote controllers. Depending on the application, the various advantages of a system variant contribute to the optimum overall solution.



Transmission (t)

Radiation transmitted by the object





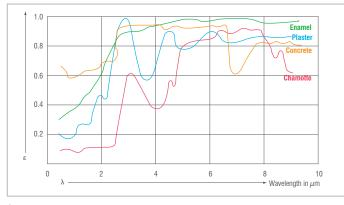
- Compact all-in-one solution
- Lower wiring and integration efforts
- For ambient temperatures up to 80 °C
- Configuration via programming adapter
- For high ambient temperatures up to 120 °C surrounding the sensor
- Lower wiring and integration efforts
- Analog output can be set to current or voltage
- ♥ Configuration via programming adapter
- **⊗** Extended connection and integration possibilities
- Configuration without PC via buttons & display
- Analog output can be set to current or voltage
- Selection of different lenses

Special features of non-contact infrared temperature measurement thermo**METER**

Emissivity

As can be seen from the functional principle, the emissivity is important for the correct calculation of the temperature value. The emissivity is a fixed factor that theoretically depends on the material, its surface properties, the temperature and the wavelength.

The decisive factor is the highest possible and constant emissivity, which most non-metallic materials have in the long-wave spectral range of 8 - 14 μ m

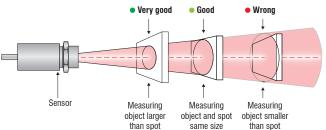


Spectral emissivity of selected substances

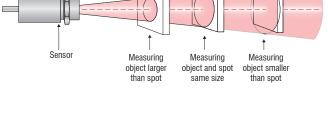
- For precise and stable temperature measurements, the emissivity should be as high as possible
- Most non-metallic materials have a high emissivity in the long-wave spectral range

Spot and target sizes

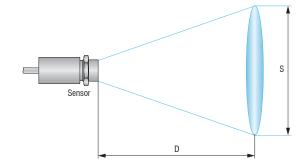
Infrared pyrometers measure the temperature of an object on its surface (spot). The sensor outputs a temperature value averaged over this spot. For reliable measurements, the measuring object should therefore be at least as large as the spot diameter.



The spot sizes can be changed by selecting the appropriate focus. For example, a CF lens can generate very small spots, while an SF lens generates larger spots, but enables measurements over larger distances.



Standard Focus Optics (SF) Close Focus Optics (CF) The focus point or its size is also influenced by the distance ratio, which defines the optical resolution. It describes how large the measurement spot is at a given distance and is defined as D:S - the ratio of the measurement distance (distance between sensor and measuring object) to the measurement spot diameter.




- The optical resolution can be found in the technical data for each model. It improves with higher values.
- The optical tables show the measurement distances and spot sizes to be achieved. The smallest spot diameter is highlighted.

Advantages & applications


thermo**METER**

Fast measurement

The temperature is measured with very short response times up to 20 ms. The sensors are therefore ideal for monitoring fast inline processes.



Monitoring the drying process in paper production with thermoMETER UC




Integrated in asphalt pavers, thermoMETER FI pyrometers measure the asphalt temperature after application

Compact designs ideal for integration

The FI and SE models are among the smallest sensors in their class and are particularly suitable for integration and for OEM applications.

Precise and reliable

Pyrometers from Micro-Epsilon are characterized by maximum measurement accuracy, outstanding signal quality and extremely stable measurement signals. All in all, the new models offer a price-performance ratio that is unique on the market.



Temperature measurement in the coating process of battery films with thermoMETER UC



Measuring the temperature of baked goods with thermoMETER UC sensors

Non-contact measurement on moving objects


The main advantage of infrared temperature measurement is that the object being measured is not touched. This enables the measurement of moving objects and does not affect the measured object or its surface.

Large temperature measuring range

Infrared pyrometers have a large temperature measuring range and can therefore be used very flexibly. Depending on the model, temperatures from -50 to $+900\,^{\circ}\text{C}$ can be measured with consistent precision.



Checking the processing temperature when loading asphalt with thermoMETER UC



Measuring the temperature of samples in DNA analyzers with thermoMETER FI


Detection of miniature objects

Models with corresponding optics and optional CF attachment lens achieve extremely small spot diameters up to 0.8 mm.

This makes precise temperature measurements of even the smallest components possible.

Robust sensor for difficult-to-access places

Micro-Epsilon temperature sensors consist of extremely robust mechanical parts and provide both precise and stable measurement values. Due to excellent temperature compensation, very good EMC immunity and the high IP65 protection class, the sensors are ideally suited for industrial use and also for difficult-to-access places in harsh ambient conditions.



Checking the drying process after painting vehicles with thermoMETER UC

High-performance industrial pyrometer

thermoMETER UC

Temperature measuring range from -50 to +900 °C

High temperature resolution of 50 mK

Analog and digital interfaces

Powerful alarm relays with 400 mA

No cooling required for ambient temperatures up to 180 $^{\circ}\text{C}$

Powerful industrial controller



Versatility and robustness meet highest performance

With the thermoMETER UC, Micro-Epsilon offers an extremely powerful system with a wide range of functions and a modern design. It is used for non-contact temperature measurement of objects in machine building and machine design, in production and for quality assurance.

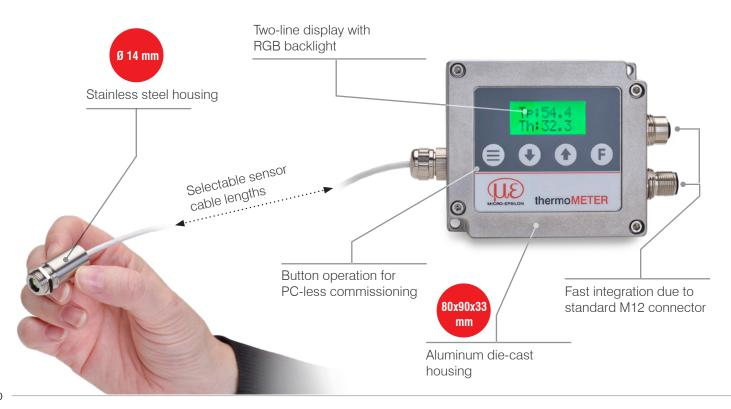
An extremely compact sensor and an industrial-grade controller in an aluminum die-cast housing with IP65 locally separate measurement and evaluation from each other. The sensor can therefore also be used at high temperatures up to 180 °C; and can be installed in a very space-saving manner. In addition, the thermoMETER UC is particularly suitable when measured values are to be processed digitally, e.g. via industrial interfaces.

Easy configuration via buttons & display

The thermoMETER UC has a powerful industrial controller with an integrated LCD display and four input buttons for quick and easy operation. Optionally, the controller can also be conveniently connected to a PC via an industrial USB cable or RS485 and parameterized using the sensorTOOL software.

Minimum wiring effort

Standard M12 connectors are available for the power supply and signal connection, eliminating the need to open the controller. The sensor is pre-wired firmly and available with different cable lengths.



Model			UC-SF02	UC-SF15	UC-SF22				
Optical resolution			2:1	15:1	22:1				
Measuring range			-50 to 600 °C -50 to 900 °C						
Spectral range			8 to 14 μ m						
System accuracy [1]			±1.0 % or ±1.0 °C						
Repeatability ^[1]			±0.5 % or ±0.5 °C						
Temperature resolution	on (NETD) [2]			50 mK					
Response time [3]			20	ms	120 ms				
Emissivity				0.100 to 1.100					
Transmittance				0.100 to 1.100					
Signal processing			Intelligent averaging, Min/Max, H	old function with threshold/hysteresis (ad	justable via software and buttons)				
Supply voltage				5 36 VDC					
Max. current consum	ption			< 150 mA					
Digital interface [4]			RS485 / USB (3	3V-LVTTL) / Ethernet / EtherCAT / PROFIN	NET / EtherNet/IP				
Analog output [5]			0 (4) 20 mA / 0 5 V / 0 10 V (freely scalable within the measuring range)						
Switching output			2x relays for alarm (min/max); 400 mA (short-circuit proof)						
		Sensor	Integrated cable, standard length 3 m, optional 1 m, 8 m or 15 m possible						
Connection		Controller [6]	Supply/digital and relay output: 8-pin M12 plug connector (socket) Supply/analog output: 5-pin M12 plug connector (plug)						
Mounting		Sensor	Direct fastening via integrated M12x1 thread or fastening using the hexagon nut included in the scope of delivery						
	Sensor	Storage		-40 85 °C					
T	Serisor	Operation	-20 120 °C	-20	180 °C				
Temperature range	Controller	Storage		-40 85 °C					
	Controller	Operation		-20 80 °C					
Humidity				10 % RH 95 % RH (non-condensing)					
Shock (DIN EN 60068	3-2-27)			50g, 11 ms, each axis					
Vibration (DIN EN 600	068-2-6)			3g / 11 200 Hz, each axis					
Dontontino de la COM	EN 60500)	Sensor		IP65					
Protection class (DIN	EN 60529)	Controller		IP65					
Material		Sensor		Stainless steel (1.4404)					
iviaterial		Controller		Aluminum die-cast					
Maight		Sensor		approx. 20 g					
Weight		Controller		approx. 280 g					
Control and indicator	elements [7]		LCD display & membrar	ne keypad for button operation; optional c	peration via sensorTOOL				

 $^{^{[1]}}$ At ambient temperature of 24 $\pm 2\,^{\circ}\text{C};$ whichever is greater

Product identification

UC-	SF15-	C3	
		Cable ler	ngth: 1m / 3 m (standard) / 8 m / 15 m
	Focus:	SF02 / SF1	5 / SF22
Series:	thermoM	ETER UC	

Standard Focus	andard Focus (in mm)														
SF02	2:1	7	53.8	102.5	151.3	200	251.3	302.5	353.8	405					
Distance		0	100	200	300	400	500	600	700	800					
SF15	15:1	7	11.5	14	18	23.5	29.5	35.5							
Distance		0	100	200	300	400	500	600							
SF22	22:1	7	14	12	18.5	23	28	33	36.5	38.5	40	41.5			
Distance		0	60	110	210	310	410	510	610	710	810	910			

Close Focus (when using the screwable CF lens, in mm)											
CF02	2:1	6.5	3.9	2.8	2.5	4.8	6.4	8			
Distance		0	10	20	25	30	35	40			
CF15	15:1	6.5	3.7	0.8	4.1	5	6.8	8.8			
CF22	22:1	6.5	3.4	0.6	4	4.5	6.2	8			
Distance		0	5	10	15	20	25	30			

⁼ smallest spot size / focal point (mm)

 $^{^{[2]}}$ With a time constant of 200 ms and an object temperature of 200 $^{\circ}\text{C}$

^{[3] 0 - 90 %} energy; adjustable via software

^[4] Connection via an interface module is required for Ethernet, EtherCAT, PROFINET and EtherNet/IP, USB interface only via USB cable (see accessories)

^[5] Depends on supply voltage

¹⁶ The supply via the optional USB cable (VCC = 5 V) and the supply up to 36 V can be connected at the same time; the higher voltage supply is used in each case. When operating without a USB cable, the power supply up to 36 V can be connected to one of the two M12s.

¹⁷ Access with sensorTOOL requires USB adapter cable (see accessories)



Compact. Robust. Functional.

The thermoMETER SE is a miniature infrared pyrometer for measuring object temperatures up to 600 °C and is ideal for integration into machines and systems (OEM).

The system combines the advantages of the thermoMETER FI with those of the thermoMETER UC. Since the miniature controller is housed in the cable, the space required is minimized. In addition, the detection point and evaluation are locally decoupled so that the sensor delivers precise measurement values even in environments with high temperatures and under harsh conditions.

Ready-made channel

The sensor, controller and connection cable of the thermoMETER SE are already pre-assembled. The connection is direct and quick via the open cable ends. Optionally, the system can be operated via a USB adapter and set using the sensorTOOL software.



Model			SE-SF15					
Optical resolution			15:1					
Measuring range			-40 °C up to 600 °C					
Spectral range			8 to 14 <i>µ</i> m					
System accuracy [1]			±1.0 % or ±1.0 °C					
Repeatability [1]			±0.5 % or ±0.5 °C					
Temperature resolutio	n (NETD) [2]		50 mK					
Response time [3]			20 ms					
Emissivity			0.100 to 1.100					
Transmittance			0.100 to 1.100					
Signal processing			Intelligent averaging, Min/Max, Hold function with threshold/hysteresis (adjustable via software)					
Supply voltage			5 30 VDC					
Max. current consumption			≤ 4 mA (voltage output) / ≤ 20 mA (2-wire current output)					
Digital interface			3.3V-LVTTL or USB via programming adapter					
Analog output [4]			4 20 mA (two-wire current output) / 0 5 V; 0 10 V (voltage output) freely scalable within the measuring range					
Switching output			Open collector for alarm; 500 mA					
Connection			Integrated cable with open ends (ferrules); standard length 0.5 m sensor and connection cable; optional sensor cable with 3 m, 6 m or 15 m and connection cable with 3 m available					
Mounting		Sensor	Direct fastening via integrated M12x1 thread or fastening using the hexagon nut included in the scope of delivery					
	Sensor	Storage	-40 85 °C					
Temperature range	061301	Operation	-20 120 °C					
remperature range	Controller	Storage	-40 85 °C					
	CONTROLLE	Operation	-20 80 °C					
Humidity			10 % RH 95 % RH (non-condensing)					
Shock (DIN EN 60068	3-2-27)		50g, 11 ms, each axis					
Vibration (DIN EN 600	068-2-6)		3g, 11 to 200 Hz, each axis					
Protection class (DIN	EN 60529)	Sensor	IP65					
Trotection class (Birv	214 00023)	Controller	IP65					
Material		Sensor	Stainless steel (1.4404)					
Weight			approx. 20 g (sensor only)					
Control and indicator	elements [5]		Sensor configuration optionally possible via sensorTOOL					

Product identification

SE-	SF15-	S3-	C3-	U
				Output (preconfigured, switchable via software): U: Voltage 0 5 V / 0 10 V I: Current 4 20 mA
			Cable length	th (controller - open ends): 0.5 m (standard) / 3 m
		Cable leng	th (sensor - co	ontroller): 0.5 m (standard) / 3 m / 6 m / 15 m
	Focus: SF	15		
Series:	thermoMETE	ER SE		

Standard	Standard Focus (in mm)													
SF15	15:1	6.5	11.5	14	18	23.5	29.5	35.5						
Distance		0	100	200	300	400	500	600						
Class For	aug (whan	using the	overneble (OF long in	mama)									
Close For	cus (when	using the s	screwable (or iens, in	111111)									
CF15	15:1	6.5	3.7	0.8	4.4	8.1	11.8	15.4						
Distance		0	5	10	15	20	25	30						

⁼ smallest spot size / focal point (mm)

The ratio D:S (example 15:1, see table) describes the ratio Distance (distance from the front edge of the sensor to the measuring object) to Spot size (measurement spot size).

 ^[1] At ambient temperature of 24 ±2 °C; whichever is greater
 [2] With a time constant of 200 ms and an object temperature of 200 °C
 [3] 0 - 90 % energy; adjustable via software
 [4] Preconfigured for current or voltage on delivery; switchable via sensorTOOL (requires USB converter); voltage scaling depending on the supply voltage
 [5] Access with sensorTOOL requires USB converter (see accessories)

Fully integrated compact pyrometer

thermoMETER FI

Temperature measuring range from -40 to 600 °C

Short response time of 20 ms

Freely scalable voltage output

Open-collector output with 200 mA

No cooling required for ambient temperatures up to 80 °C

Best price/performance ratio – ideal for OEM series applications



All-in-one pyrometer for OEM and series

The thermoMETER FI is a fully integrated pyrometer for non-contact temperature measurement up to 600 °C in industrial applications. It is characterized by its extremely compact design, as the sensor and controller are combined in one housing. Its first-class price-performance ratio makes the sensor ideal for series production and OEM use.

Small sensor, great performance

The compact sensor is easy to integrate and ready for immediate use due to preset parameters. Optionally, the sensor can be connected to a PC via USB and individually parameterized. Both extensive signal processing functions and output and alarm settings are available via the sensorTOOL.



Model		FI-SF15					
Optical resolution		15:1					
Measuring range		-40 °C up to 600 °C					
Spectral range		8 to 14 <i>µ</i> m					
System accuracy [1]		±1.5 % or ±1.5 °C					
Repeatability [1]		±0.75 % or ±0.75 °C					
Temperature resolution (NETD) [2]		50 mK					
Response time [3]		20 ms					
Emissivity		0.100 to 1.100					
Transmittance		0.100 to 1.100					
Signal processing		Intelligent averaging, Min/Max, Hold function with threshold/hysteresis (adjustable via software)					
Supply voltage		5 30 VDC					
Max. current consumption		< 6 mA (without LED) / < 20 mA (with LED)					
Digital interface		3.3V-LVTTL or USB via programming adapter					
Analog output [4]		$0 \dots 5 \ V / 0 \dots 10 \ V$ (freely scalable within the measuring range)					
Switching output		Open collector for alarm; 200 mA					
Connection		Integrated cable with open ends (ferrules); standard length 1 m; optional 3 m, 8 m, 15 m					
Mounting		Direct fastening via integrated M12x1 thread or fastening using the hexagon nut included in the scope of delivery					
Temperature range	Storage	-40 85 °C					
remperature range	Operation	-20 80 °C					
Humidity		10 % RH 95 % RH (non-condensing)					
Shock (DIN EN 60068-2-27)		50g, 11 ms, each axis					
Vibration (DIN EN 60068-2-6)		3g, 11 to 200 Hz, each axis					
Protection class (DIN EN 60529)		IP63					
Material		Stainless steel (1.4404)					
Weight		approx. 60 g (without cable)					
Control and indicator elements [5]		Green and red LED (status, alarm and alignment aid) Sensor configuration optionally possible via sensorTOOL					

Product identification

FI-	SF15-	С3	
		Cable ler	ngth: 1 m (standard) / 3 m / 8 m / 15 m
	Focus:	SF15	
Series:	thermoMl	ETER FI	

Standard	Standard Focus (in mm)												
SF15	15:1	6.5	11.5	14	18	23.5	29.5	35.5					
Distance		0	100	200	300	400	500	600					
Close Foo	cus (when	using the s	screwable (CF lens, in	mm)								
CF15	15:1	6.5	3.7	0.8	4.4	8.1	11.8	15.4					
Distance		0	5	10	15	20	25	30					

= smallest spot size / focal point (mm)

The ratio D:S (example 15:1, see table) describes the ratio Distance (distance from the front edge of the sensor to the measuring object) to Spot size (measurement spot size).

 $^{^{[1]}}$ At ambient temperature of 24 ±2 °C; whichever is greater $^{[2]}$ With a time constant of 200 ms and an object temperature of 200 °C

 $^{^{[3]}}$ 0 - 90 % energy; adjustable via software

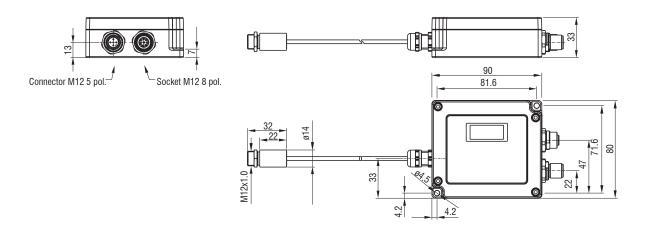
^[4] depends on supply voltage

^[5] Access with sensorTOOL requires USB converter (see accessories)

Technical drawings

thermoMETER

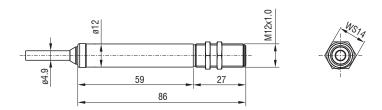
thermoMETER UC



thermoMETER SE



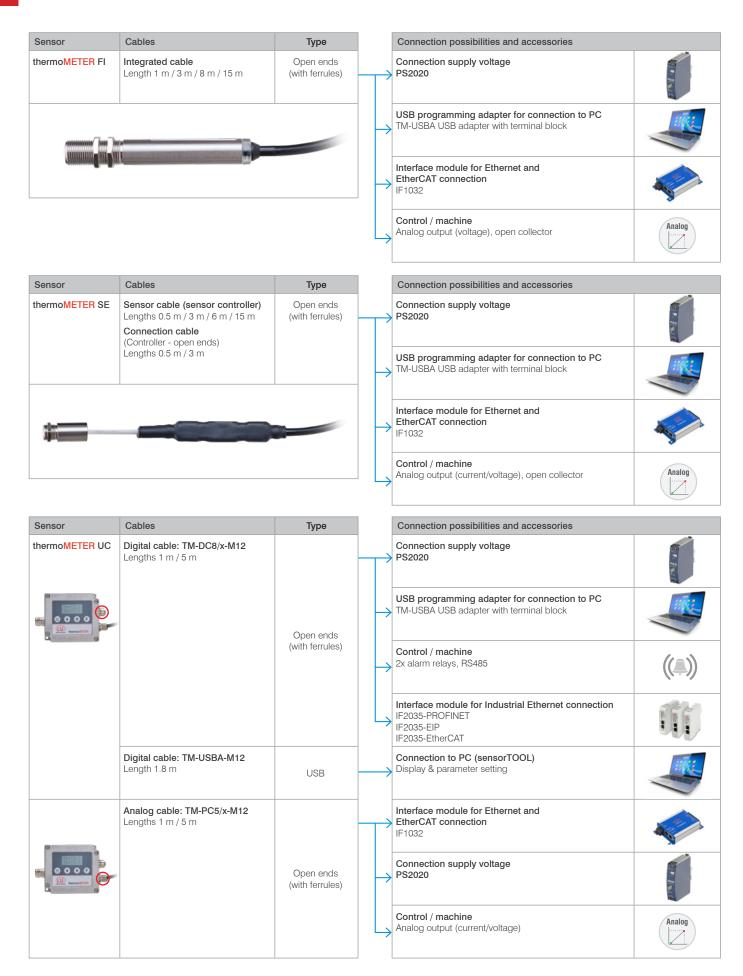
thermoMETER FI



(dimensions in mm, not to scale)

Connection possibilities

thermo**METER**



Accessories

thermoMETER

Mounting accessories / optical accessories / air purge collars

Art. no.	Name		FI	SE	UC
2970750	TM-DIN-UC	Rail mount adapter	0	0	~
2970751	TM-MF-UC	Mounting fork	0	~	~
2970752	TM-APL	Air purge collar, laminar	~	~	~
2970753	TM-FB	Mounting bracket	~	~	~
2970754	TM-AB-UC	Mounting bracket, adjustable in 2 axes	0	~	~
2970755	TM-MB-UC	Mounting bolt with M12x1 thread and nut	0	~	~
2970756	TM-TA	Pipe adapter	~	~	~
2970757	TM-T40	Reflection protection tube, length 40 mm; M12x1 external thread	~	~	~
2970758	TM-T88	Reflection protection tube, length 88 mm; M12x1 external thread	~	~	~
2970759	TM-T20	Reflection protection tube, length 20 mm; M12x1 external thread	~	~	~
2970760	TM-MH-UC	Massive housing made from stainless steel	0	~	~
2970761	TM-FBMH-UC	Mounting bracket for solid housing	○○	·	· ·
2970762		Air purge collar made from stainless steel for solid housing			
2970763	TM-CF	Close Focus lens	~	~	~
2970764	TM-PW	Protective window	~	~	~
2970765	TM-AP-UC	Air purge collar (stainless steel) for lenses from D/S 15:1	0	0	~
2970766	TM-AP2-UC	Air purge collar (stainless steel) for lenses with D/S 2:1	0	0	~
2970767	TM-AP	Air purge collar	~	~	~
2970768	TM-AP8	Air purge collar with 8 mm hose connection	~	~	~
2970769	TM-MI	Right angle mirror	~	~	~

Connection cables for pyrometer UC

2904051	TM-PC5/1-M12	Analog signal and supply cable 1 m
2904052	TM-PC5/5-M12	Analog signal and supply cable 5 m
2904053	TM-USBA-M12	Digital signal cable with USB converter, 1.8 m, M12 plug, USB-A plug
2904054	TM-DC8/1-M12	Digital signal cable, 1 m, M12 plug, ferrules, pre-assembled
2904055	TM-DC8/5-M12	Digital signal cable, 5 m, M12 plug, ferrules, pre-assembled

USB adapter for pyrometers UC / FI / SE

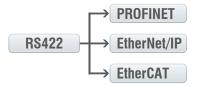
2970770 TM-USBA USB adapter with terminal block

IF2035: Interface module for Industrial Ethernet connection

- Connection of RS422 or RS485 interfaces to PROFINET / Ethernet/IP / EtherCAT
- Synchronization output for RS422 sensors
- 2 network connections for different network topologies
- Data rate up to 4 MBaud
- 4-fold oversampling (with EtherCAT)
- Ideal for confined spaces due to a compact housing and DIN rail mounting







IF1032: Interface module for Ethernet & EtherCAT connection

- Connection of analog output or RS485 to Ethernet and EtherCAT
- Web interface for data display and scaling
- CSV export







Sensors and Systems from Micro-Epsilon



Sensors and systems for displacement, distance and position



Sensors and measurement devices for non-contact temperature measurement



Measuring and inspection systems for metal strips, plastics and rubber



Optical micrometers and fiber optics, measuring and test amplifiers



Color recognition sensors, LED analyzers and inline color spectrometers



3D measurement technology for dimensional testing and surface inspection